

Food, Growth and Mortality of Indian oil sardine (Sardinella longiceps) from Baluchistan coast, Pakistan

Abdul Baset^{1, 2*}, Qun Liu², Baochao Liao², Abdul Waris³, Tariq Muhammad Haneef², Imtiaz Ahmad⁴

¹Department of Zoology, Bacha Khan University Charsadda, Pakistan ²College of Fisheries, Ocean University of China, Qingdao 266003, China ³Department of Biotechnology, Quaid-i-Azam University, Islamabad, Pakistan ⁴Department of Botany, Bacha Khan University Charsadda, Pakistan

*Corresponding Author: Abdul Baset, Department of Zoology, Bacha Khan University Charsadda, Pakistan, Email: drabdulbaset@bkuc.edu.pk

ABSTRACT

The aim of this study was to estimate the growth, mortality and stock assessment of Indian oil sardine, Sardinella longiceps (Valenciennes, 1847, Family: Clupeidae) from Baluchistan coast of Pakistan. Monthly data of length and weight for Sardinella longiceps were measured in 2013. ELEFAN in the software package FiSATII was used to analyze the length frequency data. A total of 3032 individuals (male and female combined) ranging from 9 to 19 cm TL (Total length) (dominant length was 12 cm) and weight ranging from 14 to 73 g were examined. The von Bertalanffy growth parameter were, asymptotic length $(L_{\infty}) = 19.95$ cm, growth coefficient (K) = 1.00 year⁻¹. The theoretical age at length zero (t₀) and the growth performance index (φ ') were calculated as respectively -0.18 year and 2.60. Total mortality (Z) = 2.01 year⁻¹, natural mortality (M) = 1.96 year⁻¹, fishing mortality (F) = 0.05 year⁻¹ and exploitation ratio (E) = 0.02 were estimated respectively. The exploitation ratio (0.02) indicated that S. longiceps stock was exploited at managed.

Keywords: Indian oil sardine, Growth, Mortality, FiSAT, Pakistan.

INTRODUCTION

Fisheries sector is not only providing the cheap animal protein, but also playing a significant in the national economy, human role development and welfare, such as in terms of providing employment, production and trade. Employment in the fisheries sector has grown more rapidly, especially in Asia, where over 85% of the world's fisher folk live (FAO 2006; WHO/FAO, 2003). The fishing industry of Pakistan has importance in the foreign exchange earnings and employment. The Pakistani coastal belt is about 1 120 km long from the southeast Indian border to the northwest Iranian border (Fig. 1) and an EEZ (exclusive economic zone) is 2 40 000 km² with an additional continental shelf area of about 50 270 km². There were about 250 commercially important demersal fishes, 50 small pelagic, 15 medium-sized pelagic and 20 large pelagic fish species from Pakistani water (Bianchi, 1985; FAO, 2009).

Small pelagic fish are important in the food web of a marine ecosystem, playing a significant role

in connecting the lower and upper trophic levels, because a substantial number predatory fish, seabirds and marine mammals feed on them (Rice, 1995; Bakun, 1996; Cury et al., 2000). These fishes are broadly distributed in the world seas and caught, canned and consumed globally (Lanier, 1981). Small pelagic fishes are mainly from family *clupeidae*. engraulidae, scomboridae and carangidae. The clupeoid fishes of genus sardinella comprise 21 recognized species all over the world, but there are 5 species reported from Pakistani waters, namely Sardinella albella, S. gibbosa, S. longiceps, S. melanura, S. sindensis (Bianchi, 1985; Fishbase, 2016). Indian oil sardine (Sardinella longiceps Valenciennes, 1847) is a highly migratory fish with huge level shoaling, found at a depth range of 20-200 m, located in the Indian Ocean, northern and western parts of Arabian sea, Gulf of Aden, Gulf of Oman and feed on planktons (Deshmukh et al., 2010; Fishbase, 2016). They are locally known as Tarli, Luar in Sindhi and Lugger, Luar in Baluchi language. Its maximum length is 23 cm and the common length of 16 cm is found in Pakistan (Bianchi, 1985).

Indian oil sardine, Sardinella longiceps marks as a valuable commercial fish, is used for food, fish meal and oil (Deshmukh et al., 2010). Some studies are done from Indian waters such as in abundance (Longhurst and Wooster, 1990); on stock assessment (Annigeri et al., 1992: Rohit and Bhat, 2003); on reproductive biology (Deshmukh et al., 2010); on antibacterial activities of polyunsaturated fatty acid (Chitra Som and Radhakrishnan, 2011); on seasonal dynamics in amino Acid, vitamin and mineral composition (Kajal et al 2013); on chemical composition and amino acid profile (Shaji and Hindumathy, 2013). From Omani water work was done in biology (Al-Barwani et al., 1989); on age determination (Diana and Seelbach, 1990); on fecundity and gonado-somatic index (Al-Jufaili et al 2006); on age, growth, mortality, stock assessment (Al-Anbouri et al., 2011; Zaki et al., 2012;) on spawning pattern (Al-Anbouri et al., 2013). On population dynamics from Tawi-Tawi, Philippines (Aripin and Showers, 2000). However, there was no any work done on the Indian oil sardine (*Sardinella longiceps*) from Pakistani waters so this study will provide some basic information on population dynamics of the Indian oil sardine from Pakistani waters based on length and weight data. The results may be helpful for fish stock assessment and fishery management in Pakistan.

MATERIALS AND METHODS

A total of 3032 fish samples was collected and measured from the fisherman catches using gill nets, at random, from the Baluchistan coast of Pakistan in 2013. The total length (TL) of each fish was taken to the nearest 1.0 cm using measuring board. The weight (W) of each fish was weighted to the nearest 1.0 g. The samples were male and female combined.



Figure1. Map shows major landing sites along Baluchistan coast, Pakistan.

The length frequency data were analyzed using FiSAT-II (Gayanilo et al., 2003). In this study, we estimated parameters such as mortality rate and biological reference point, length-weight relationship, growth.

The relationship between length and weight of *Sardinella longiceps* was established by using a power equation (Froese, 2006):

 $W=aL^b$

Where, W= weight of fish in grams and L= Total length of fish in centimeter, a= constant condition factor and b= an exponent slope or allometric parameter.

The parameters of growth for *Sardinella longiceps* was calculated by using von

Bertalanffy growth function the von Bertalanffy equation for growth in length according to Haddon (2011) is: $Lt = L_{\infty} (1-exp (-K (t-t_0)))$, where L_t was the length at the predicted time t, L_{∞} was the asymptotic length, K was the growth coefficient and t_0 was the hypothetical age or time where length was equal to zero. Additional estimated value of t_0 was obtained by the empirical equation by Pauly (1983) as: $log_{10} (-t_0)$ $= -0.3922 - 0.275 log_{10} L_{\infty} - 1.038 log_{10} K$

The estimation of instantaneous total mortality (Z) for *Sardinella longiceps* during 2013, the length converted catch curve method by Pauly (1983) was used. Additional parameters of M and F (natural mortality and fishing mortality) were also calculated. The regression formula for Z is: Ln (N_t) =Ln (N_0)-Zt, where N_t is the

population size at age t, N_0 is population size at age 0.

The equation by Pauly (1980) was used for natural mortality (M) from log_{10} M = 0.0066 - $0.279 \log_{10} L_{\infty} + 0.654 \log_{10} K + 0.4634 \log_{10} T.$ Where $T = 27^{\circ}$ C was average annual sea surface temperature of Pakistani waters. The F (Fishing mortality) was estimated bv using the relationship of subtracting F = Z - M. The exploitation ratio (E) was obtained by the relationship of Gulland (1971a): E = F/Z = F/Z(F+M).

Biological reference points of the optimum fishing mortality were calculated by Gulland (1969) method as: $F_{opt} = M$

Using L_{∞} and K were used to determine the growth performance index (φ ') (Pauly and Munro, 1984): φ '=Log₁₀K + 2Log₁₀ L_{∞}

RESULTS

A total of 3032 pairs of length weight data of Indian oil sardine were measured during in this study. The minimum length was 9 cm and the maximum was 19 cm with the dominant length of 12 cm of total length (TL), weight ranging were measured from 14 to 72 g (Figure 2). The length-weight relationship of both sexes combined was: $W = 0.0929 \times L2.299$ (R2 =0.97) (Figure 3).

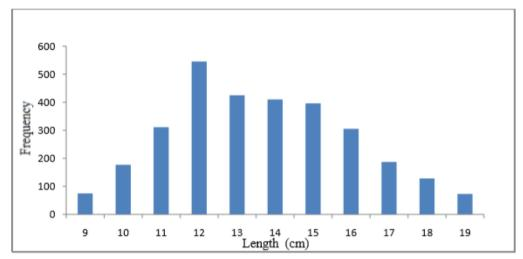


Figure 2. Length frequency distribution of Indian oil sardine from Baluchistan coast of Pakistan.

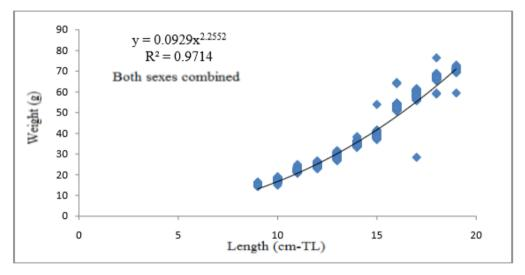


Figure3. Length-weight relationship of both sexes combined of S. longiceps length and weight ranging from 9 to 19 cm (TL), 14 to 73g respectively.

Growth parameters for Indian oil sardines were estimated using the ELEFAN method in a FiSATII computer software package. The von Bertalanffy growth parameters for Sardinella longiceps were $L\infty = 19.95$ (TL- cm) and K=1.00 year-1 (Figure. 4) with the goodness of fit model at Rn =0.232, the t0 values were calculated by Pauly's equation as -0.18 year-1

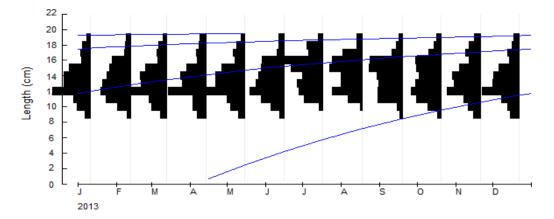
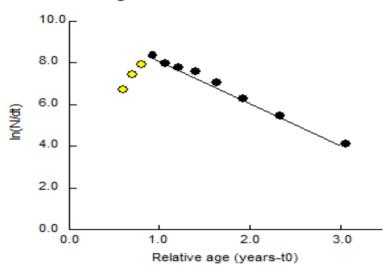


Figure4. Length-frequency distribution data and the growth curves estimated using ELEFAN for Indian oil sardine in Pakistan in 2013.



Length-Converted Catch Curve

Figure5. Length-converted catch curve for Indian oil sardine in Baluchistan in 2013 for the pooled data of one year $(L_{\infty} = 19.95 \text{ cm and } k=1.00 \text{ year}^{-1})$.

Applying VBGF growth parameters above and using the length converted catch curve analysis, the total mortality rate was estimated at Z = 2.01 year-1 (Figure 5). Natural mortality was calculated as M =1.96 year-1 (Pauly's empirical formula) at an average annual sea surface temperature of 27 °C. The fishing mortality was calculated as F=Z-M= 0.05 year-1 and the exploitation ratio (E) was calculated from F/Z = 0.02. The growth performance index (φ ') was estimated 2.60 for Indian oil sardine from Pakistani waters based on length frequency data.

DISCUSSION

Length-Weight Relationship

The length-weight relationship is a useful measurement which makes easy for the

estimations of metamorphosis, gonad maturity and rate of feeding of fish (Le Cren, 1951) which is considered as an important parameter in fishery biology and fish stock assessment (Abdurahiman et al., 2004). In this study, the value of slope b of S. longiceps was estimated 2.25 (R2 =0.97) from the Baluchistan coast of Pakistan in 2013, which shows the negative allometric growth (King, 1995).

Because, when the b value is lower than 3 it determines the negative allometric growth, greater than 3 is positive allometric and when equal to 3 is isometric growth. When the b value is less than 3 it is categorized as light, greater than 3 is heavy and when the b value is equal to 3 the fish is categorized as isometric growth (Smith, 1996; Bal and Rao, 1984). The estimated value of slope b was compared with the results obtained from different countries of the same species (Table 1), the b values were 3.21, 3.00, 2.92, 2.86 from Indian waters (Dhulkhed, 1963; Antony Raja, 1967; Kurup et al., 1989; Rohit and Bhat., 2003) 2.94, 3.02 from Omani waters (Al-Jufaili, 2011; Zaki et al., 2013) 3.2 from the Gulf of Aden (Edwards and Shaher, 1991).

 Table1. Comparison of value b of S. longiceps with previous studies from different areas of the world to present study from Baluchistan coast, Pakistani during 2013

Location	Slope ''b''	Sources
Salalah coast, Oman	3.02	Zaki et al., 2013
India	3.21	Dhulkhed, 1963
Al-Aseeb Area, Oman	3	Al-Jufaili, 2011
Mangalore-Malpe, Inda	2.86	Rohit and Bhat, 2003
India	3	Antony Raja, 1967
West coast of India	2.92	Kurup et al., 1989
Al-Aseeb waters, Oman	2.94	Al-Jufaili, 2012
Gulf of Aden	3.2	Edwards and Shaher, 1991
Baluchistan coast, Pakistan	2.25	Present study

The differences among the slope b values may be because of the changes in regions, seasonal fluctuations, environmental parameters and physical conditions of the fish at the time of sample collection, sex gonad development and nutritive conditions, number of individuals examine in study, different observed length ranges during the study etc. (Biswas, 1993; Wootton, 1998; Froese, 2006).

Growth Parameters

VBGF parameters, i.e. asymptotic length $L\infty$, growth rate K and the hypothetical age t0 were estimated from the length frequency

data and were compared with the results in previous studies from the different areas (Table 2).

In the present study the ELEFAN method in the FiSATII computer software package was used to estimate the VBGF parameters. The asymptotic length $L\infty$ and growth rate K was estimated at 197.2mm, 1.006 and 221mm, 0.75 from West coast of India (Kurup et al., 1989; Annigeri et al., 1992) in which the first one is similar to the present results while the second one is higher than the present values.

Location	L_{∞}	K	t_0	Ó	Sources
West coast of India	221mm	0.75	-	-	Annigeri et al., 1992
West coast of India	197.2mm	1.006	-0.08	-	Kurup et al., 1989
Salalah coast, Oman	23.02cm	1.57	-0.49	2.92	Zaki et al., 2013
Oman Sea, Muscat, Oman	220mm	1.209	-0.01	-	Al-Anbouri et al., 2011
Mangalore-Malpe, India	212-228mm	0.85-1.09	-	-	Rohit and Bhat, 2003
Tawi-Tawi, Philippines	26cm	0.86	-	2.76	Aripine and Showers, 2000
India	20.66 cm	0.44	-15.98	-	Banerji, 1973
Gulf of Aden	23.8cm	0.97	-0.08	-	Edwards and Shahar, 1987
Gulf of Aden	24cm	0.55	-0.09	-	Edwards and Shaher, 1991
southwest coast of India	21 cm	1.4	_	-	Biradar, 1989
Baluchistan coast, Pakistan	19.95	1	-0.18	2.6	Present study

 Table2. Comparison of growth parameters of S. longiceps from present study with those from previous studies

 L_{∞} = asymptotic length (cm - FL); K= growth rate year⁻¹; φ '= growth performance index; t_0 = hypothetical age at which length of the fish is equal to zero

They were 21 cm, 1.4 from the southwest coast of India (Biradar and Gj Φ osselig;ter, 1989) which are higher than the present results. They were 20.66 cm, 0.44 and 212–228mm, 0.85–1.09 from Indian waters (Banerji, 1973; Rohit and Bhat, 2003). L ∞ and K were estimated as 220mm, 1.209

from Oman Sea, Muscat and 23.02cm, 1.57 from the Salalah coast of Oman (Al-Anbouri et al., 2011; Zaki et al., 2013) and 26cm, 0.86 from Tawi-Tawi, Philippines (Aripine and Showers, 2000) which are higher than the present values. $L\infty$ and K were also estimated 23.8cm, 0.97 and 24cm, 0.55 from the Gulf of Aden, Yemen (Edwards and Shahar, 1987 and 1991) in which the $L\infty$ is higher but K is lower than the present study.

The t0 = - 0.08 and t0 = - 0.09 from the Gulf of Aden by Edwards and Shahar, (1987) and Edwards and Shahar, (1991) respectively. From Oman Sea, Muscat t0 = - 0.01(Al-Anbouri et al., 2011) and from the Salalah coast of Oman t0 = - 0.49 (Zaki et al., 2013). From West coast of India t0 = - 0.08 (Kurup et al., 1989) which was close to our present study (t0 = -0.18). The differences of those values in Table 2. May be because of their different sampling strategies, data sets, estimation methods, life patterns and ecological characteristics (Adam, 1980).

Mortality Rate

The present study used length-converted catch curve analysis for estimation of the mortality rate of S. longiceps using input values of VBGF growth parameter and were compared with earlier studies from different countries of the world (Table 3).

Table3. Mortality rates of *S. longiceps* from the Baluchistan coast of Pakistan were compared with the other studies from different areas

Area	Z	М	F	E	Sources
Salalah coast, Oman	4.65	2.45	2.2	0.473	Zaki et al., 2013
Oman Sea, Muscat, Oman	4.11	2.21	1.91	0.46	Al-Anbouri et al., 2011
West coast of India	2.23	1.3	0.93	0.42	Annigeri et al., 1992
Southwest coast of India	4.2	2	2.2	0.52	Biradar and GjΦosselig;ter, 1989
Tawi-Tawi, Philippines	3.65	1.68	1.97	0.54	Aripin and Showers, 2000
Mangalore-Malpe, India	1.95-4.58	1.77-2.06	0.18-2.52	0.08-0.55	Rohit and Bhat, 2003
West coast of India	1.35-1.39	1.08	0.27-0.31	0.22	Kurup et al., 1989
Baluchistan coast, Pakistan	2.01	1.96	0.05	0.02	Present Study

Z= total mortality, M= natural mortality, F= fishing mortality, E=exploitation ratio

The mortality values in the present study were lower than the values in the earlier studies (Tables 3). The total mortality (Z), natural mortality (M) and fishing mortality (F) were 4.11, 2.21, 1.91 and 4.65, 2.45, 2.2 from Omani waters Oman Sea, Muscat (Al-Anbouri., 2011) and Salalah coast (Zaki et al., 2013) respectively. The Z, M, F values were 4.2, 2, 2.2 from the Southwest coast of India (Biradar and Gj Φ osselig;ter, 1989) and 2.23, 1.3, 0.93 from West coast of India (Annigeri et al., 1992) which were higher than the present study. Z = 3.65, M = 1.68, F = 1.97 from Tawi-Tawi, Philippines (Aripin and Showers, 2000) in which the Z and F values were higher while the M values were smaller than the present study values. From Mangalore-Malpe, India the Z, M and F values were 1.95-4.58, 1.77-2.06 and 0.18-2.52 (Rohit and Bhat, 2003) and the present study values are 2.01, 1.91 and 0.05 for S. longiceps from Baluchistan coast of Pakistan. The different values from different areas of the world were because of unfavorable environmental conditions or commercial demand. which increased fishing efforts in that region. There are many causes for the mortality rates, such as fishing, pollution, diseases, predation and old age in the fish community (Nikolsky, 1969). Predation is a big cause of natural mortality for S. longiceps (Brandt et al., 1987; Laevastu and Favorite, 1988) which is sometimes higher than the fishing mortality (Christensen and Pauly, 1997)

Growth Performance Index

The growth performance index is usually estimated from the VBGF parameters $L\infty$ and K.If the value is higher it indicates faster and larger growth of the fish (Pauly and Munro, 1984; Sparre and Venema, 1998). In this study the growth performance index is 2.60. It was 2.97 from Salalah coast, Oman (Zaki et al., 2013) and 2.76 from Tawi-Tawi, Philippines (Aripine and Showers, 2000) which are higher but closer to the present study values. Ecological and environmental changes may cause the differences among the values of growth performance index (Devaraj, 1981; Jayaprakash, 2002).

CONCLUSION

In the present study of mortality and growth parameters of Sardinella longiceps from the Baluchistan coast of Pakistan have indicated that the fishery is in a safe condition because the current exploitation ratio (0.02) of this specie is lower than the biological reference point (0.5). The growth rate and the growth performance index were found to be good in Baluchistan coast.

ACKNOWLEDGEMENTS

The first author acknowledges the Chinese Scholarship Council (CSC) for funding his PhD. Degree. This work is supported by the Fundamental Research Funds for the Central Universities (No. 201562030).

References

- ABDURAHIMAN, K. P., HARISHNAYAK, T., ZACHARIA, P. U. AND MOHAMED, K. S., 2004. Length-weight relationship of commercially important marine fishes and shellfishes of the Southern Coast of Karnataka. *India J. World Fish.* 27: 9-14.
- [2] ADAM, P., 1980. Life history pattern in marine fishes and their consequences for fisheries management. *Fish. Bull.*, 78: 1-12.
- [3] BAL, D.V. AND RAO, K.V., 1984. Marine Fisheries of India. Tata McGr Hill, New Delhi 296 pp.
- [4] BAKUN, A., 1996. Patterns in the Ocean. Ocean Processes and Marine Population Dynamics. California Dea Grant College System, C.A., 323 pp
- [5] BIANCHI, G., 1985. FAO Species Identification Sheets for Fishery Purposes. Field guide to the commercial marine and brackish-water species of Pakistan. Prepared with the support of PAK/77/033 and FAO (FIRM) Regular Programme. Rome, FAO, 8p.
- [6] BISWAS, S. P., 1993. Manual of methods in fish biology. South Asian Publishers, New Delhi, pp. 157.
- [7] BRANDT, S.B., MASON, D.M., MACNEILL, D.B., COATES, T. AND GANNON, J. E., 1987. Predation by alewives on larvae of yellow perch in Lake Ontario. *Trans. Am. Fish. Soc.*, 116: 641-645.
- [8] CHRISTENSEN, V. AND PAULY, D., 1997. Placing fisheries resources in their ecosystem context. *E.C. Fish. Corp. Bull.*, 10: 9-11.
- [9] CURY, P., BAKUN, A., CRAWFORD, R. J. M., JARRE, A., QUINONES, R.A., SHANNON, L. J. H. AND VERHEYE, M.,

2000. Small pelagic in upwelling systems: patterns of interaction and structural changes in "wasp-waist" ecosystems. ICES Journal of Marine Science 57, 603–618.

- [10] DESHMUKH, A., KOVALE, S., SAWANT, M., SHIRDHANKAR, M. AND FUNDE, A., 2010. Reproductive biology of Sardinella longiceps along Ratnagiri coast off Maharashtra. Indian Journal of Marine Sciences, 39(2): 274.
- [11] DEVARAJ, M., 1981. Age and growth of the three species of seerfishes *Scombermorus commerson, S. guttatus, S. lineolatus. Indian J. Fish.*, 28: 104-127.
- [12] FAO, 2006. State of World Fisheries & Aquaculture 2006. Food and Agriculture Organization, Rome.
- [13] FAO, 2009. Fishery and Aquaculture Country Profile. FAO's Fisheries Department, Rome, pp.1-18.
- [14] FISHBASE, 2016. http://www.fishbase.org/ identification/SpeciesList.php?genus=Sardinell a Accessed on 24 March 2016.
- [15] FROESE, R. C., 2006. Condition factor and weight – length relationships: History, metaanalysis and recommendation. J Appl Ichthyol; 22, 241-253.
- [16] GAYANILO, F. C., SPARRE, P. AND PAULY, D., 2003. FAO-ICLARM Stock Assessment Tool (FiSAT II) User's Guide, FAO Computerized Information Series (Fisheries). No. 8, Rome, FAO, 266pp.
- [17] GULLAND, J. A., 1969. Manual of methods for fish stock assessment Part 1. Fish population analysis. Fishery resources and exploitation division, FAO, Rome, pp. 154
- [18] HADDON, M., 2011. Modeling and quantitative methods in fisheries. Second edition. London: Chapman & Hall/CRC press, 449
- [19] JAYAPRAKASH, A. A., 2002. Long term trends in rainfall, sea level and solar productivity: A case study of forecast of Malabar sole and sole and oil sardine fishery. *J. Mar. Biol. Assoc. India*, 42: 122-123.
- [20] KING, M., 1995. Fisheries biology, assessment and management. (Blackwell Science Ltd. London, UK) 341P.
- [21] LAVASTU, T. AND FAVORITE, F., 1988. Fishing and stock fluctuations. Farnham, Surrey, Fishing News Books, London, UK, pp. 240.
- [22] LANIER, B. V., 1981. The world supply and demand picture for canned small pelagic fish. *Food & Agriculture Org.*
- [23] LE-CREN, C. P., 1951. Length-weight relationship and seasonal cycle in gonad weight and condition in the Perch (*Perca fluviatilis*). J. *Anim. Ecol.*, 20: 201-219.

Food, Growth and Mortality of Indian oil sardine (Sardinella longiceps) from Baluchistan coast, Pakistan

- [24] NILKOLSKY, G., 1969. Theory of fish population dynamics as the background for rational exploitation and management of fishery resources. Oliver and Boyd. Edinburgh, pp. 323
- [25] PAULY, D., 1983. Some simple methods for the assessment of tropical fish stock. FAO Fish. Tech. Pap., 234: pp. 52.
- [26] RICE, J., 1995. Food web theory, marine food webs and what climate changes may do to northern marine fish populations. In: Beamish, R.J. (Ed.), Climate Change and Northern Fish Populations. Canadian Special Publication Fish Aquatic Science, 121, 561–568.
- [27] SMITH, K. H. M., 1996. Length/weight relationships of fishes and diverse tropical freshwater community, Sabah, Malaysia. J. *Fish Biol.*, 49. 731-734.
- [28] WHO/FAO., 2003. Report of a Joint WHO/FAO expert consultation on diet, nutrition and the prevention of chronic diseases. World Health Organ Tech Rep Ser, 916(i-viii).
- [29] WOOTTON, R. J., 1998. Ecology of teleost fishes. Kluwer Academic Publishers, Dordrecht, pp. 386.

Citation: Abdul Baset, "Food, Growth and Mortality of Indian oil sardine (Sardinella longiceps) from Baluchistan coast, Pakistan", Journal of Aquatic Science and Marine Biology, 3(1), 2020, pp. 20-27.

Copyright: © 2020 Rusmawatibinti Othman et al. This is an open-access article distributed under the terms of the Creative Commons Attribution License, which permits unrestricted use, distribution, and reproduction in any medium, provided the original author and source are credited.